

### **GOVT. DEGREE COLLEGE**

(AFFILIATED TO KRISHNA UNIVERSITY)

#### AVANIGADDA, NAAC-B

ISO 50001: 2011, ISO 14001:2015, ISO 9001:2015

# **Student Satisfactory Survey**

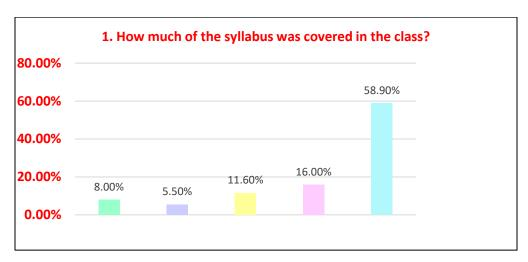
#### Academic Year 2018-2019

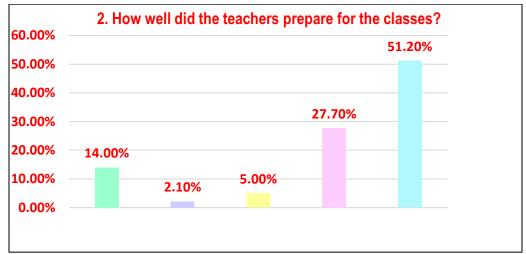
S.NO				2018- 2019		
	Question	0	1	2	3	4
1	How much of the syllabus was covered in the class?	8.00%	5.50%	11.60%	16.00%	58.90%
2	How well did the teachers prepare for the classes?	14.00%	2.10%	5.00%	27.70%	51.20%
3	How well were the teachers able to communicate?	10.90%	3.20%	3.40%	30.00%	52.50%
4	The teacher's approach to teaching can best be described as	11.70%	1.50%	17.00%	15.90%	53.90%
5	Fairness of the internal evaluation process by the teachers	9.90%	0.90%	7.10%	16.90%	65.20%
6	Was your performance in assignments discussed with you?	10.10%	1.30%	7.90%	12.70%	68.00%
7	The institute takes active interest in promoting internship, student exchange, field visit opportunities for students.	7.00%	3.40%	13.20%	10.40%	66.00%
8	The teaching and mentoring process in your institution facilitates you in cognitive, social and emotional growth.	7.40%	2.70%	5.70%	32.90%	51.30%
9	The institution provides multiple opportunities to learn and grow.	9.10%	1.60%	7.20%	30.10%	52.00%

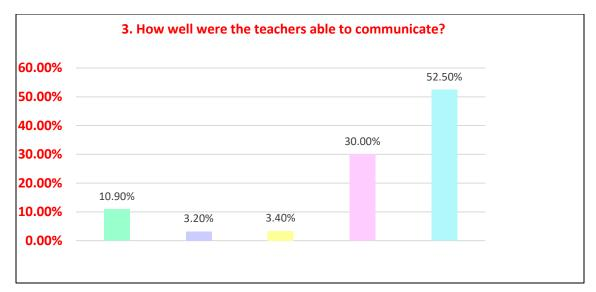
10	Teachers inform you about your expected competencies, course outcomes and programme outcomes.	-		6.60%	15.00%	67.10%
11	Your mentor does a necessary task to you	12.00%	4.20%	4.00%	16.90%	62.90%
12	The teachers illustrate the concepts through examples and applications.	9.20%	2.60%	6.10%	18.60%	63.50%
13	The teachers identify your strengths and encourage you with providing right level of challenges.	11.90% 2.30%		4.10%	18.30%	63.40%
14	Teachers are able to identify your weakness and help you to overcome them.	10.50% 4.00%		3.60%	16.40%	65.50%
15	The institute makes effort to engage students in the monitoring, review and continuous quality improvement of the teaching learning process.	9.90% 0.90%		4.30%	15.20%	69.70%
16	The institute/teachers use student centric methods, such as experiential learning, participative learning and problem solving methodologies for enhancing learning experiences.	11.00%	5.00%	7.00%	17.00%	60.00%
17	Teachers encourage you to participate in extracurricular activities.	12.00%	2.00%	9.30%	17.30%	59.40%
18	Efforts are made by the institute/teachers to inculcate soft skill, life skills and employability skills to make you ready for the world of work.	9.50%	4.80%	7.50%	21.90%	56.30%
19	What percentage of teachers use ICT tools such as LCD projector, multimedia, etc., while teaching.	12.20%	4.90%	10.60%	39.40%	32.90%
20	The overall quality of teaching-learning process in your institute is very good	12.00%	1.30%	8.30%	21.50%	56.90%

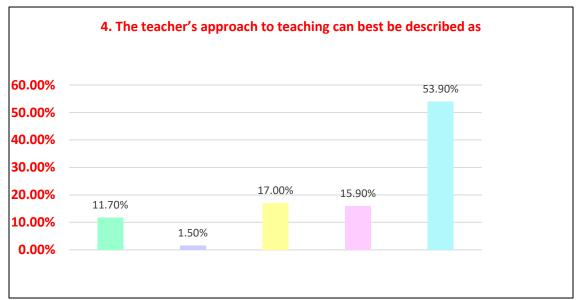
## **Graphical Representation**

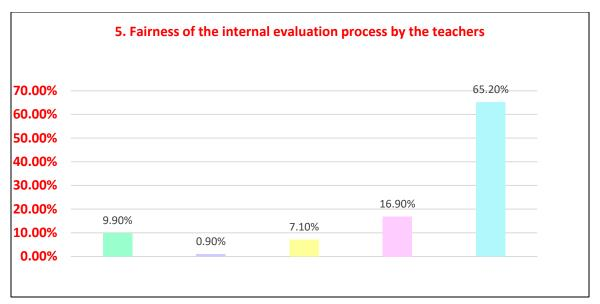
Color indications for options							
Least Rating 0	1	2	3	Top Rating 4			

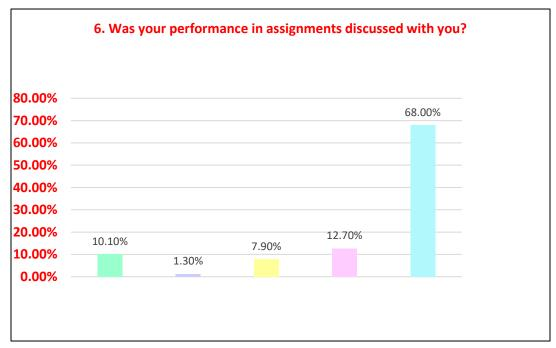


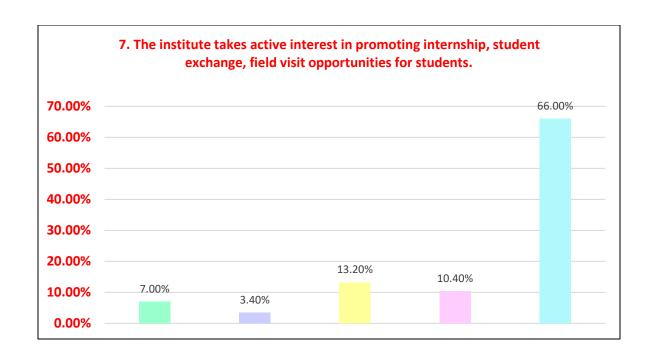


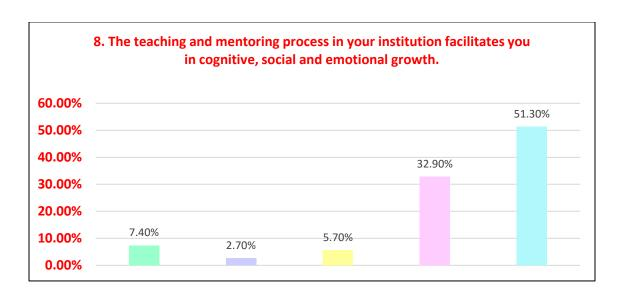


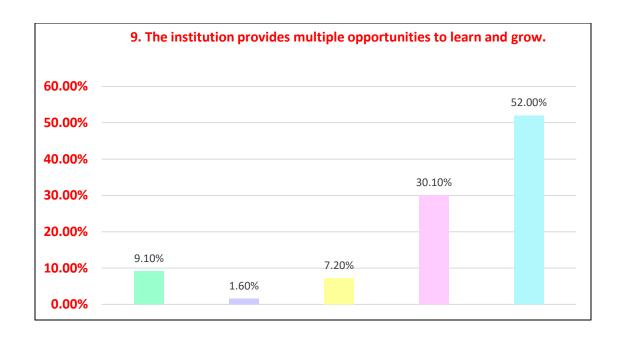


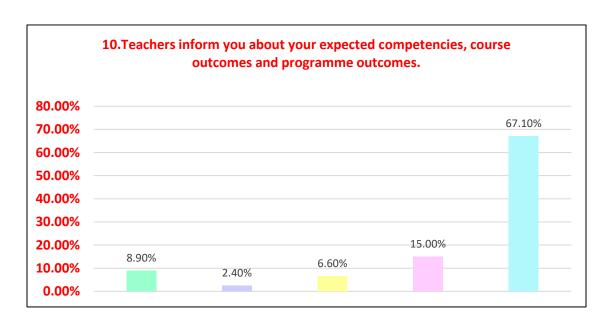


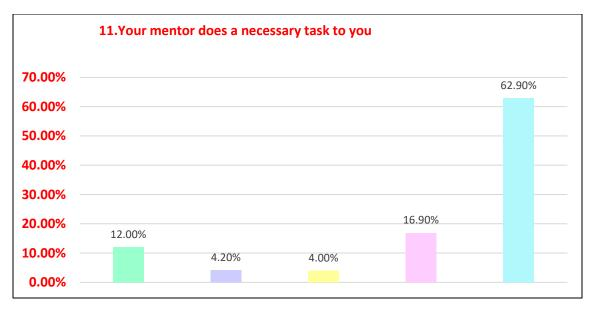


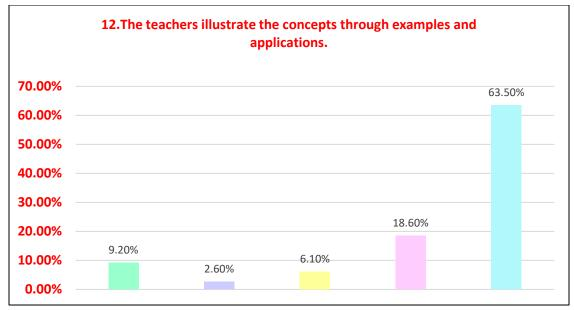


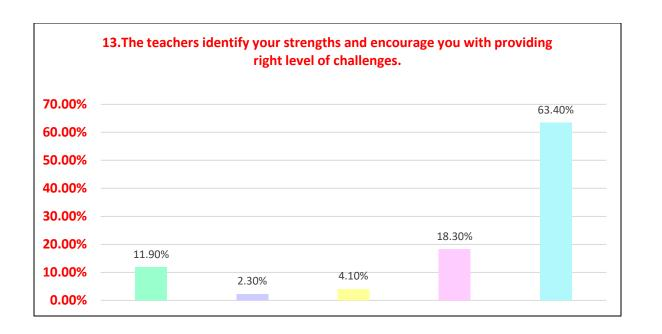


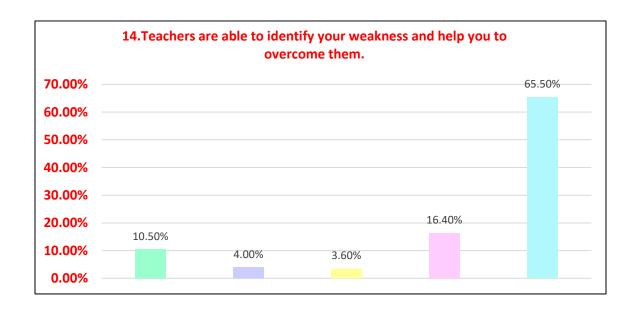


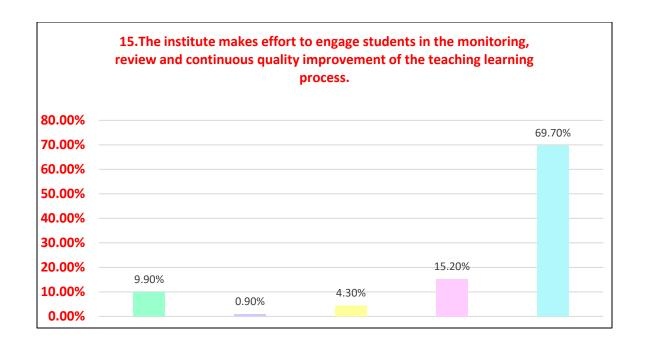


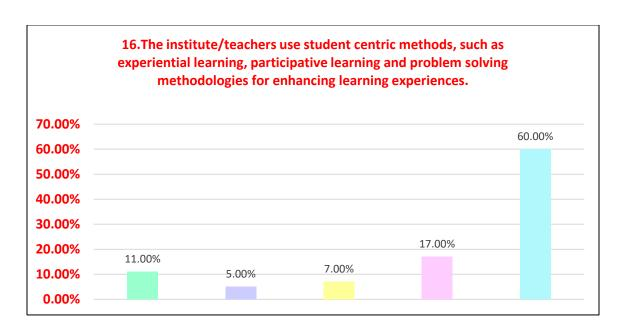


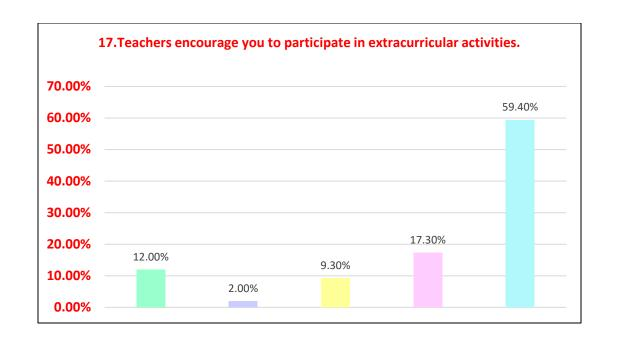


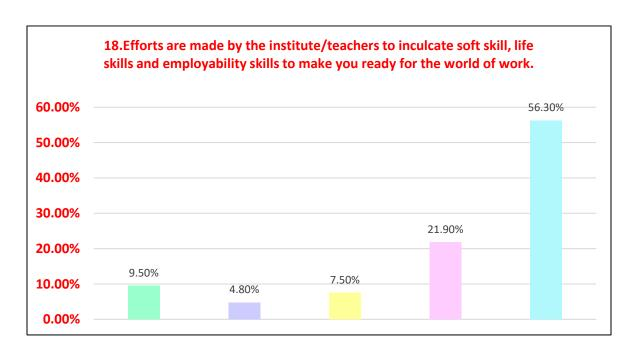


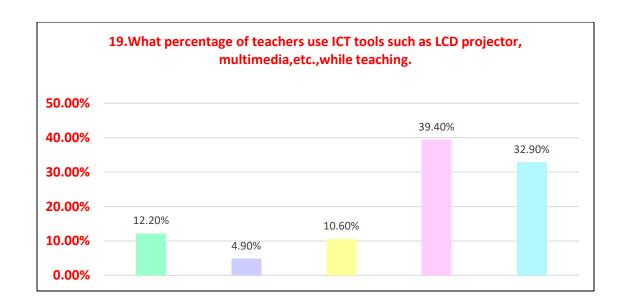


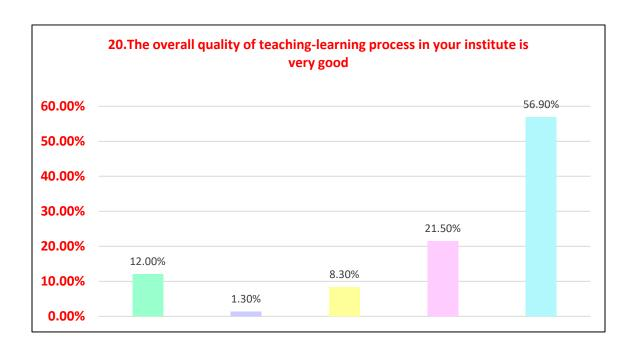












#### **Analysis and Action Taken Report(ATR)**

- 1) **Analysis**: About **58.9%** students gave their response that 85% 100% syllabus is covered, but **8.0%** students are dissatisfied with poor syllabus coverage.
  - **ATR**: Enquired the details of less percentage of syllabus coverage and gave counseling to concerned teacher.
- 2) **Analysis**: About 51.20% students gave them response that teaches thoroughly prepares for the classes but 14.3% students have not satisfied about the preparation of class
  - **ATR:** A general meeting was conducted to the teachers who are going to classes with in sufficient preparation and suggested them to prepare well
- 3) **Analysis**: About **52.50%** students gave them response that the teacher is communicating thoroughly, but **10.5%** students are said that won't teach at all.
  - **ATR**: Through a personal intention with students, identified the facility who are not communicating all the related matters to students, and suggested them to communicate the relevant matters to students in time.
- 4) **Analysis**: About **53.90%** students gave them response that excellent teachers approach to teaching with best, but **11.70%** students are said that poor approach.
  - **ATR**: Counseled the teachers to improve their teaching skills by attending FDPS especially on "teaching methodologies".
- 5) **Analysis**: About 65.20% students gave their response that always said in the internal evaluation process by the teachers, but, 9.90% students are dissatisfied with evaluation.
  - **ATR**: Directed to students to raise an issue in grievances cell and advice teachers to evaluate the answer scripts carefully.
- 6) **Analysis**: About 68% students gave their response that every time the performance in assignment discussed with students but, 10.10% students said that never discussed with them.
  - ATR: Advice teachers to discuss with the students about the mistakes committed by him/her in presenting assignment.
- 7) **Analysis**: About 66.00% students gave their response that regularly institute takes active interest in promoting internship students exchange etc, but, 7.00% students said that are dissatisfied about this.

**ATR**: Planned to arrange move number field trips if possible at least one field trip from each department advised facility to think about students exchange program.

8) **Analysis**: About **51.3%** students gave them response about emotional growth in the institution but **7.4%** students are dissatisfied about the facilities.

**ATR**: We will try to increase the % of students with effective mentioning system by following of the parents intentions, where ever necessary.

9) **Analysis**: About **52.00%** students gave their response about multiple opportunities to grow, but **9.10%** students are said that strongly disagree

**ATR**: Planning to introduce certificate/ add on progressive in the coming year.

10) Analysis: About 67.10% students gave their response

**ATR:** Try to displace the entire course out comes on the notice board, and also a special class will be taken newly admitted batch by academic in the coming year.

11) **Analysis**: About 62.9% students gave their response to every time necessary task but, 12% students are dissatisfied about mentor.

**ATR:** Given suggestions to the mentors to monitor the student regularly.

12) **Analysis**: About 63.5% students gave their response every time teachers illustrate the concepts through even & application, but 9.2% students were dissatisfied about this.

**ATR**: Suggested finally to explain with more illustrations when even available.

13) **Analysis**: About 63.4% students gave teachers identify the strengths and encourage, but 11.9% unable to say.

**ATR:** Suggested teachers to identify strengths of all students.

14) **Analysis**: About 65.5% students gave response every time teachers are identifying the weaknesses and help us to overcome, but 10.5% gave response never.

**ATR**: Suggested teachers to identify their weakness of all students and to encourage them to overcome.

15) **Analysis:** About 69.7% students gave response Strongly Agree in improvement of the teaching learning process, but 9.9% students gave strongly disagree.

**ATR:** Suggested facility to reviews on CIA.

16) **Analysis:** About 60.0% of students gave response to a great extent of student centric methods, but 11.0% students gave response not at all.

ATR: Suggested faculty to introduce innovative teaching methods for the benefit of the students

17) **Analysis:** About 59.4% students gave response Strongly Agree to participate in extracurricular activities, but 12% of students gave response strongly disagree.

**ATR:** Suggested faculty to motivate students participate in extracurricular activities and to explain them the importance of these type of achievement in their career.

18) **Analysis:** About 56.3% students gave response to a Great Extent to learn about soft skills, life skills and employability skills to make us ready for the world of work, but 9.5% students gave response not at all.

**ATR**: suggested English faculty to take more number of classes for developing soft &skills if possible in zero hours on in online classes

19) **Analysis:** About 32.9% students gave response above 90% of teachers using ICT tools such as LCD projector, Multimedia, etc. while teaching, but 12.5% gave 0-29%.

ATR: Suggested faculty to adopt latest ICT tools for teachers like Blog, Nearpod, Kahoot etc.,

20) **Analysis:** About 56.9% students gave response strongly Agree the quality of teaching-learning process in institute is very good, but 12% responses is Strongly Disagree.

**ATR:** Suggested the faculty to check whether the overall teachers learning process is good and to take initiation wherever necessary.

Principal
OVT. DEGREE COLLEGE
VANIGADDA, Krishna. 521 122